UTC MMBT9012 PNP EPITAXIAL SILICON TRANSISTOR

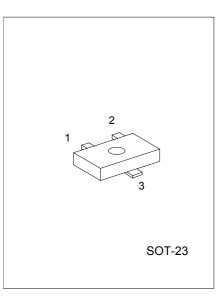
1W OUTPUT AMPLIFIER OF POTABLE RADIOS IN CLASS B PUSH-PULL OPERATION

FEATURES

*High total power dissipation. (625mW) *High collector current. (-500mA) *Excellent hFE linearity *Complementary to UTC MMBT9013

MARKING





1: EMITTER 2: BASE 3: COLLECTOR

ABSOLUTE MAXIMUM RATINGS (Ta=25°C, unless otherwise specified)

SYMBOL	RATING	UNIT
Vсво	-40	V
VCEO	-20	V
Vebo	-5	V
lc	-500	mA
Pc	225	mW
Tj	150	۵°
Tstg	-55 ~ +150	°C
	VCBO VCEO VEBO Ic Pc Tj	VCBO -40 VCEO -20 VEBO -5 Ic -500 Pc 225 Tj 150

ELECTRICAL CHARACTERISTICS (Ta=25°C, unless otherwise specified)

ELECTRICAL CHARACTERISTICS (Ta=25°C, unless otherwise specified)							
PARAMETER	SYMBOL	TEST CONDITIONS	MIN TYP		MAX	UNIT	
Collector-base breakdown voltage	ВУсво	Ic=-100μA,IE=0 -40			V		
Collector-emitter breakdown voltage	BVCEO	Ic=-1mA,IB=0 -20				V	
Emitter-base breakdown voltage	ВVево	IE=-100μA, Ic=0 -5				V	
Collector cutoff current	Ісво	VCB=-25V,IE=0	Vcb=-25V,IE=0		-100	nA	
Emitter cutoff current	lево	VEB=-3V,IC=0			-100	nA	
DC current gain	hFE1	VCE=-1V,IC=-50mA	64	120	300		
	hFE2	VCE=-1V,Ic=-500mA	40	90			
Collector-emitter saturation voltage	VCE(sat)	Ic=-500mA,IB=-50mA		-0.18	-0.6	V	
Base-emitter saturation voltage	VBE(sat)	Ic=-500mA,IB=-50mA -0.95 -		-1.2	V		
Base-emitter on voltage	VBE(on)	VCE=-1V,IC=-10mA	-0.6	-0.67	-0.7	V	

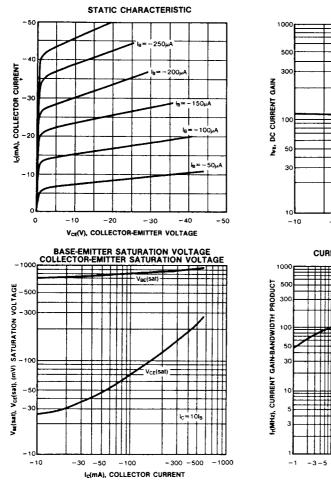
UTC UNISONIC TECHNOLOGIES CO., LTD. 1

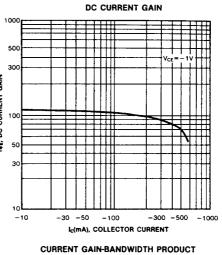
QW-R206-020,A

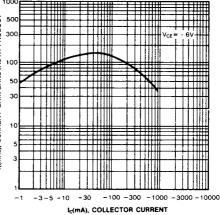
UTC MMBT9012 PNP EPITAXIAL SILICON TRANSISTOR

CLASSIFICATION OF hFE1

RANK	D	E	F	G	Н	Ι
RANGE	64-91	78-112	96-135	112-166	144-202	190-300







UTC UNISONIC TECHNOLOGIES CO., LTD. ²

QW-R206-020,A

UTC MMBT9012 PNP EPITAXIAL SILICON TRANSISTOR

UTC assumes no responsibility for equipment failures that result from using products at values that exceed, even momentarily, rated values (such as maximum ratings, operating condition ranges, or other parameters) listed in products specifications of any and all UTC products described or contained herein. UTC products are not designed for use in life support appliances, devices or systems where malfunction of these products can be reasonably expected to result in personal injury. Reproduction in whole or in part is prohibited without the prior written consent of the copyright owner. The information presented in this document does not form part of any quotation or contract, is believed to be accurate and reliable and may be changed without notice.

UTC UNISONIC TECHNOLOGIES CO., LTD. 3

QW-R206-020,A